

# **BETTER CARE AND OUTCOMES**


# **BALANCING ACCESS, QUALITY, AND COST**



- BlueHPN<sup>SM</sup> consists of providers committed to enhancing the quality of care and lowering costs
- EPO network with seamless national portability
- Offers 11% average savings over our industry-leading PPO and up to 20% savings in some markets



- Leverages the strength of local provider relationships and expertise
- Centers around value-based care, with provider payment tied to quality and performance
- Aligns with market trend and growing employer demand



# DESIGNED FOR PERFORMANCE FOCUS ON IMPROVING OUTCOMES AND REDUCING COSTS

Measuring performance <u>annually</u> in **four quality areas** through:

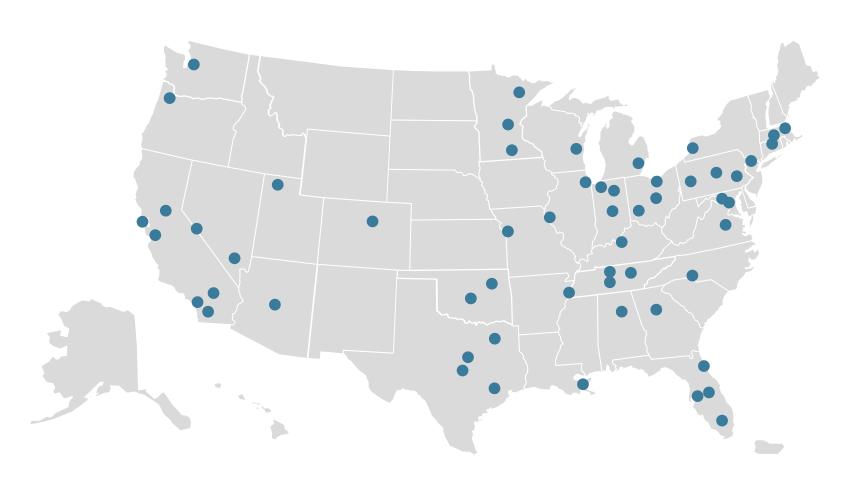
- Nationally consistent clinical measures aligned with industry-recognized standards
- Market-specific clinical measures that address local care gaps

Accommodates changing market needs, monitors priority populations, and gives providers information to:

- Administer care appropriately that is patient-centric, reduces waste, and prevents harm
- Adhere to best-practices that use evidence-based medicine to effectively treat patients
- Manage member health to prevent illness and better manage chronic conditions
- Improve health outcomes, such as lower readmissions, to deliver more effective care

# **BLUEHPN NATIONWIDE**

# POWERFUL NATIONAL FOOTPRINT CONNECTS EMPLOYEES TO HIGHER PERFORMING PROVIDERS



Employer interest has been strong – **90+ groups purchased BlueHPN** with members in all participating MSAs

- 65+ major MSAs
- Top 10 U.S. cities
- Representing 39 states
- Accessible to 185+ million Americans

# **BLUEHPN IN CALIFORNIA**

# **BROAD LOCAL FOOTPRINT**

# **NETWORK STRENGTH**

- Available in 7 Metropolitan Statistical Areas (MSAs) with coverage in 33 counties effective 1/23
- Represents 88% of the state's population - 39M Californians
- 10,500+ PCPs and 57,000+ specialists
- 13% average savings across all MSAs, exceeding the national average of 11%

Sacramento-Roseville-Arden-Arcade

San Francisco-Oakland-Hayward


San Jose-Sunnyvale-Santa Clara

Stockton-Modesto

Los Angeles-Long Beach-Anaheim

Riverside-San Bernardino-Ontario

San Diego-Carlsbad



# APPENDIX Please use next slides only if needed (see notes)

# SIGNIFICANT COST SAVINGS

# ACHIEVING AN AVERAGE SAVINGS OF 13% ACROSS ALL CALIFORNIA MSAS, EXCEEDING NATIONAL AVERAGE OF 11%

| MSA                               | ESTIMATED SAVING |
|-----------------------------------|------------------|
| Los Angeles-Long Beach-Anaheim    | 8.5%             |
| Riverside-San Bernardino-Ontario  | 8.0%             |
| Sacramento-Roseville-Arden-Arcade | 12.5%            |
| San Diego-Carlsbad                | 14.6%            |
| San Francisco-Oakland-Hayward     | 16.5%            |
| San Jose-Sunnyvale-Santa Clara    | 14.1%            |
| Stockton-Modesto                  | 16.0%            |

# RAISING THE BAR ON QUALITY

# MONITORING CALIFORNIA MARKETS FOR BETTER HEALTH OUTCOMES

### Ongoing review to close care gaps

We continually work to identify gaps in care and support members through **four key interventions** designed to reengage members with care teams and physicians



Targeted member incentives



Member education via automated telephone outreach



Personal member support when requested



Screening and chronic care reminders for members via email

# Value-based care promotes quality and accountability

Centered around Blue Shield's **ACO providers**, BlueHPN supports higher quality care through performance-based contracting with providers



Strong partnership model with providers to ensure best practices



Clinical collaboration to support process improvement

Our ACO providers are delivering results:



- ER visits reduced by 12%
- Inpatient admissions reduced by 12%
- Inpatient bed days reduced by nearly 13%